FABLEVISION LEARNING DASHBOARD



Access and manage all of your FableVision Software

★

Username	

Password

Show password

Log In

Forgot your username or password? • Terms of Service Don't have an account? Sign up now!

Copyright © 2019 FableVision Learning, LLC


Guide to the FableVision Learning Dashboard

School administrators and teachers will have access to the **FableVision Learning Dashboard** at **products.fablevisionlearning.com**. The dashboard allows account administrators to create teacher, student, and classroom accounts and manage subscriptions. The dashboard also allows teachers to add and change student accounts.



Select Your Product

The **FableVision Learning Dashboard** is designed for administrators and teachers to manage multiple products. If you are an admin for different FableVision products, please select the **My Products** option to view and manage the products.



Admin Account	FableVisi LEARNI DASHBOA Admin				Nar	MAKER STUDIO me: Andrea Calvin School: School Name rvice • Logout • Help	
		_	My Teachers Students 🖉 Classroo	+ Add Existing		My Account + Add Class ber Subject	
					Choose	Demographics	

Once you've selected the product to manage, admin level users can create teacher accounts, assign teacher subscriptions, create student accounts, and create classrooms. A member of the FableVision Learning team will create admin accounts with the contact information supplied by your school. Once the admin account is created, the admin level users will receive an e-mail from makerstudio@fablevisionlearning.com with their username, initial password, and setup instructions. These credentials may be changed by the user once they are logged into their account.

How to use the Admin Account



My Teachers Tab

Select the My Teachers Tab to add, remove, and manage teachers.

You can filter the My Teachers view by selecting attached, detached, and all.

Attached: Teachers connected to a classroom Detached: Teachers without a classroom All: All teachers in your school

Add Teachers

Select the Add Teachers button to open the various import options.

	LEAR	Vision NING BOARD Want to import teach information from a spreadsheet? Import Teachers		My Products + Te achers ent information fo new teac ting Add N	or a brand cher? ew Id Teachers	
Click on Choose	rt Teacher the following link a File hoose a file: Che	to download a temp	My Teachers	My Students	Choose Demographics My Account	

Download the CSV Teacher Template to upload your teachers.

The CSV file contains fields to load a Username, Email, First Name, Last Name, and Password.

Note: You can remove the Password field from the CSV file and the dashboard will automatically generate a password for the teacher.

Guidelines

Username: The **FableVision Learning Dashboard** requires every user to have an unique name. You will receive a failure to upload if an username is already in use.

Email: Similar to the guidelines for the username, an email can't be used more than once in the teacher dashboard. You will receive a failure to upload if an email is already in use.

FableVision Learning Dashboard Guide

Password: Passwords must contain at least 6 characters, including at least one letter, one number and one symbol. The password may not contain any of the following characters: ``"; / &

Tip: To ensure proper import of teachers, please limit the number of users to 300 per CSV file.

Once you upload your teachers, you will be redirected to a screen where you can email or print the login instructions for the selected teachers. If you decided not to email or print, you can select close and return to the **My Teachers** tab.

	My Class	srooms	My Teachers	My Studer	nts My Account
You have succe	essfully added 3 s	subscriptions to	Fab@School Mak	ker Studio.	
\$			u would like to ema	ail or print login i	information.
\$			u would like to ema	ail or print login i Instructions	
First N	Select the teache		u would like to ema Email Login		Print Login Instruction
First N	Select the teache	ers for whom you	u would like to email Email Login ame	Instructions	Print Login Instruction
First N	Select the teache Name ner	ers for whom you Last N	u would like to ema Email Login ame e1	Instructions Username	Print Login Instruction e eacher1

Select **All** to view the teachers in the system.

	My Classrooms	My Teachers	My Students	My Account
Search	🔍 👩 Teachers 👩	Students 👩 Classroom	ns 🕜	
	Attached Detached			

Add New Teacher

To create an account for a single teacher, select the Add New Teacher option.

You will be directed to the **Teacher Information** page where you can manually enter information, assign student subscriptions to specific teachers, and assign classrooms.

	My Classrooms	My Teachers	My Students	My Account
Teacher Inform	nation			
reacher inform	lation			
First Name		Last Name		
Teacher first name		Teacher last name		
Username				
Teacher username				
Teacher Password		Repeat Teacher passw	ord	
Teacher password		Repeat Teacher pass	word	
Email Address				
Teacher email address				
Assign Student a	Subscriptions to Tea			
Student Subscriptions u Total unassigned stud		0		

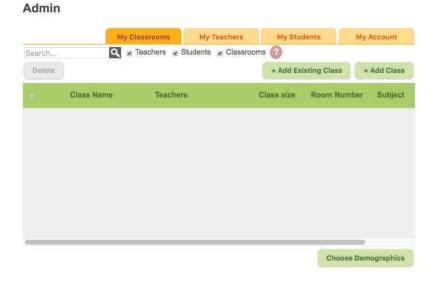
Individual teacher pages can also be accessed from the **My Teacher** tab.

Use the slider to move the menu to the right and reveal the edit feature. Click on the pencil to open the information for specific teachers.

Search Filter teache	ers by: _☉ Atta		Students 🕑 Classrooms 🌔	?	
r inter teache	is by. O Allo		All		
			Ai		
Detach	Delete				+ Add Teachers
e Use	ername	Classes	Email	Unused Subscriptio	ns
Sa	mpleTea		teacher@school.com	8	1
Sa	mpleTea		teacher2@School.com	7	1
Sa	mpleTea		teacherr3@school.com	40	1
sar	npletea		sample@teacher.com	20	1

Classroom

Account users with admin level access can create classroom accounts. Those with admin level access can also assign teachers to specific classrooms. To create classrooms click on the **My Classroom Tab**.

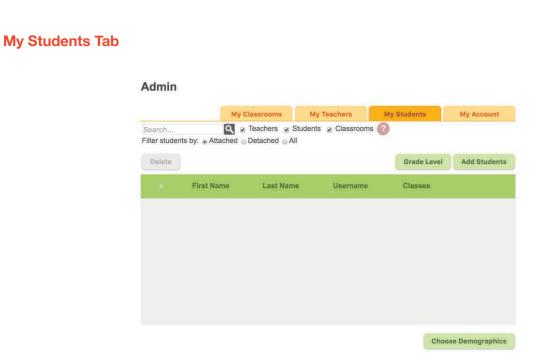


Select **Choose Demographics** to customize the information you would like to include in your classroom. The default is to include all fields.

Choose Demographic Fields for Classrooms Select the demographic fields you would like to use for all Classrooms in your chool. Class Name Class Size Room Number Cancel OK Select Add Class to manually add a classroom and assign a teacher.

Class Information

Class Name	
Class name	
Subject	Room Number
Subject	Room number
Teachers + Choose teacher +	
Cancel Save	



Select the My Students Tab to add, remove, and manage students.

You can filter the My Students view by selecting attached, detached, and all.

Attached: Students connected to a classroom Detached: Students without a classroom All: All students in your school

Admin				
	My Classrooms	My Teachers	My Students	My Account
Choose Demo				
Choose Demo				
Select the demographic	c fields you would like	to use for all student	s in your school.	
Select the demographic	c fields you would like S S S S	to use for all student	s in your school.	

Before entering students you can select the demographic fields you would like to use for the school. The default is to only include a Username, First Name, and Last Name. If you decided to add Grade Level, you will have the option every year to raise or lower the grade level for every student in the school. This feature is accessed on the **My Students** page.

level for every student in	
	art of a new school year, so d to be edited manually for

Add Students

Select the **Add Students** button to open the various import options. Download the CSV Student Template to upload your students. The CSV file contains fields to load a Username, Password, First Name, and Last Name. If you've changed the demographics required for you school, you can add or remove fields on the CSV template.

Guidelines

Username: The **FableVision Learning Dashboard** requires every user to have an unique name. You will receive a failure to upload if an username is already in use.

Password: You can decided to set passwords as weak, fair, strong

Weak: requires at least 5 characters - can be anything they want

Fair: requires at least 6 characters, including at least one letter and one number

Strong: requires at least 6 characters, including at least one letter, one number, and one symbol. The password may not contain any of the following characters: `` "; / &

Once you upload your students, you will be redirected to a screen where you can print the log in credentials.

FableVision Learning Dashboard Guide

Note: To adhere to COPPA, the option to print the student information **is only available** *immediately after creating the account*.

	My Classi	ooms My Teachers	My Students My Account
You	have successfully added 3 su	bscriptions to Fab@School Ma	iker Studio.
Se	ect the students for whom yo	u would like to print login inform	nation. Print Login Instructions
	ect the students for whom yo	u would like to print login inform Last Name	nation. Print Login Instructions Username
i			
Se	First Name	Last Name	Username

Assign Students to Classrooms

To see the full list of students, from the My Students page, filter students by: All

To view students, not attached to a classroom select **Detached**.

To view students, attached to a classroom select **Attached**.

To delete a student select the student name and click Delete. This will delete a student from the entire program.

	My C	lassrooms	My Teachers	My Students	My Account
Search			tudents 🥃 Classrooms	s 🕜	
Filter studen	ts by: Attached	Detached All			
Delete				Grade Level	Add Students
	First Name	Last Name	e Username	Classes	
0	third	student	sample 3		1
	second	student	sample2		1
	first	student	sample1		1

Click the edit tool to open the page to modify student account information.

First Name	Last Name
third	student
Username	
sample 3	
 Change user password Classes + 	
× Choose Class \$	

From here you can add students to classrooms.

Admin

Student accounts can also be added to already created classroom accounts from the **My Classroom** tab. To do this, select the class name.

	M	ly Classrooms	My Teachers	My Stud	dents My	Account
Search Delete	<u>م</u>	Teachers S	tudents 🥑 Classro		sting Class	+ Add Clas
	Class Name	Teachers	3	Class size	Room Number	Subjec
0	Period 1	Teacher	Sample1	1	206	Math
0	Period 2	Teacher	Sample2	0	244	History
	Period 2	Teacher	Sample2	0	244	Hist

This will direct you where you can modify the classroom information and access student accounts liked to this classroom.

		My Classrooms	My Teachers	My Students	My Account
Back	Period 1				
Search		🔍 🍙 Teachers 😨 S	tudents 🕑 Classroom	is 🕜	
Search Remove		🔾 🍙 Teachers 🖉 S	tudents 🥃 Classroom	is 🕐	Add Students
Search Remove			tudents 🥑 Classroom	-	Add Students

To add students to this classroom, simply select **Add Students** and follow the directions listed above for uploading students. Students can also be removed from the classroom at this stage.

Teacher Account

Once a teacher account is created by an admin level user, login instructions can be emailed to the teacher or printed. If the admin level user opts to email the login instructions, an email from makerstudio@fablevisionlearning.com will be sent to the teacher. After successfully logging into the dashboard, teachers can manage their classrooms and create student accounts. Teachers or admin level users can create student accounts. Teachers are responsible for distributing login credentials to each student.

Teachers access their account at products.fablevisionlearning.com. Once logged into their account the teacher can either navigate to view a specific product site or Manage Account.



If the admin has created classrooms and added students for the teacher, these accounts will already be in the dashboard. The teacher can also create classrooms and add student accounts with the allotted subscriptions provided by the admin.

Class Name Teachers Class size Room Number Sub	Search	۹ 🖉	Teachers 🖉 Students 🖉 Classro	oms 🕜		
	Delete			+ Add Ex	isting Class	+ Add Class
Period 1 Teacher Sample1 1 206 Mat		Class Name	Teachers	Class size	Room Num	iber Subject
		Period 1	Teacher Sample1	1	206	Math
						_

	My Classrooms	My Students	My Account
My unused subscriptions: 8			
Subscriptions expire: 2-8-2017			Extend Subscription
Change My Password			
Old password			
New password			Change Password
Repeat new password			
Change My Username			

To create classrooms and add students, please follow the steps listed above.

Users with a teacher and/or admin account can access the online programs with the same username and password uses to access the teacher dashboard.

Additional Support

A member of the FableVision Learning team is here to help you in the account creation process. For support please email techsupport@fablevisionlearning.com.